Shell corrections with finite temperature covariant density functional theory^{*}

Wei Zhang(张炜)¹ Wan-Li Lv(吕万里)² Ting-Ting Sun(孙亭亭)^{1†}

¹School of Physics and Microelectronics, Zhengzhou University, Zhengzhou 450001, China ²School of Nuclear Science and Technology, Lanzhou University, Lanzhou 730000, China

Abstract: The temperature dependence of the shell corrections to the energy δE_{shell} , entropy $T\delta S_{\text{shell}}$, and free energy δF_{shell} is studied by employing the covariant density functional theory for closed-shell nuclei. Taking ¹⁴⁴Sm as an example, studies have shown that, unlike the widely-used exponential dependence $\exp(-E^*/E_d)$, δE_{shell} exhibits a non-monotonous behavior, i.e., first decreasing 20% approaching a temperature of 0.8 MeV, and then fading away exponentially. Shell corrections to both free energy δF_{shell} and entropy $T\delta S_{\text{shell}}$ can be approximated well using the Bohr-Mottelson forms $\tau/\sinh(\tau)$ and $[\tau \coth(\tau) - 1]/\sinh(\tau)$, respectively, in which $\tau \propto T$. Further studies on the shell corrections in other closed-shell nuclei, ¹⁰⁰Sn and ²⁰⁸Pb, are conducted, and the same temperature dependencies are obtained.

Keywords: finite temperature, shell correction, nuclear energy density functionals

DOI: 10.1088/1674-1137/abce12

I. INTRODUCTION

The shell correction method proposed by Strutinsky [1, 2] is widely used in macroscopic-microscopic approaches for calculating the properties of atomic nuclei, such as the potential energy surface, ground-state masses and deformations, and fission barriers. At zero temperature, the ground-state masses can be calculated quickly in terms of the macroscopic-microscopic framework [3]. However, calculations of the temperature-dependent shell corrections are quite time consuming [4] owing to a large number of combinations with various shapes of the thousands of potential nuclei.

Consequently, some empirical or semi-empirical shell correction formulas have been proposed [5-12]. Based on Fermi-gas models without pairing correlation, an exponential dependence of the shell correction of the energy δE_{shell} on the excitation energy E^* , i.e., $\delta E_{\text{shell}} = \delta E_{\text{shell}}$ $(E^* = 0) \exp(-E^*/E_d)$ is proposed in Ref. [6] and has been widely employed in many different models. The damping factor E_d varies substantially from 15 to 60 MeV [4, 13, 14]. Another functional form for a shell correction to free energy δF_{shell} is suggested in Ref. [7] for closed shell nuclei, where the ratio of temperature and hyperbolic sine function $\tau/\sinh(\tau)$, in which $\tau \propto T$, is employed. In Ref. [8], a piecewise temperature dependent factor is introduced to a shell correction δE_{shell} , where it stays at one until reaching the excitation energy of 35 MeV and then decreases exponentially. It was recently pointed out that both the shell corrections to energy δE_{shell} and free energy δF_{shell} obtained using the Woods-Saxon potential deviate from the exponential form $\exp(-E^*/E_d)$ [12], and the shell correction δE_{shell} at a temperature of 1 MeV, which corresponds to the excitation energy 20–30 MeV, is as large as that at zero temperature.

For open shell nuclei, the pairing correlation cannot be ignored, and a shell correction to the pairing energy at finite temperature should be considered. Consequently, the shell corrections to the energy δE_{shell} , entropy $T\delta S_{\text{shell}}$, and free energy δF_{shell} are affected by the partial occupation of single particle levels [12].

A reliable single-particle (s.p.) spectrum is an essential part of the Strutinsky shell correction method used for quantifying the shell effects. The covariant density functional theory (CDFT) [15-18] is a good candidate owing to its success in describing the properties of both spherical and deformed nuclei all throughout the nuclear chart, including superheavy nuclei [19-23], pseudospin symmetry [24-26], single-particle resonances [27, 28], hypernuclei [29-34], and shell correction [35-37].

The basic thermal theory was developed in a period as early as the 1950s [38]. Later, the finite temperature Hartree-Fock approximation [39-41] and the finite temperature Hartree-Fock-Bogoliubov theory [42] were developed. In 2000, B. K. Agrawal *et al.* investigated the temperature dependence of shapes and pairing gaps for

Received 3 September 2020; Accepted 28 October 2020; Published online 24 December 2020

^{*} Supported by Natural Science Foundation of Henan Province (202300410480, 202300410479), the National Natural Science Foundation of China (U2032141), the Foundation of Fundamental Research for Young Teachers of Zhengzhou University (JC202041041), and the Physics Research and Development Program of Zhengzhou University (32410217)

[†]E-mail: ttsunphy@zzu.edu.cn

^{©2021} Chinese Physical Society and the Institute of High Energy Physics of the Chinese Academy of Sciences and the Institute of Modern Physics of the Chinese Academy of Sciences and IOP Publishing Ltd

^{166,170}Er and rare-earth nuclei using the relativistic Hartree-BCS theory [43, 44]. In recent years, the finite temperature relativistic Hartree-Bogoliubov theory [45] and relativistic Hartree-Fock-Bogoliubov theory [46] for spherical nuclei were developed and employed in studies in which the relations between the critical temperature for the pairing transition and pairing gap at zero temperature are explored. Following the BCS limit of the HFB theory [42], in 2017, we developed a finite-temperature covariant density functional theory for an axial-deformed space and studied the shape evolution of ^{72,74}Kr [47]. The shape evolutions of the octupole deformed nuclei ²²⁴Ra and even-even 144-154 Ba isotopes are studied. Such nuclei first go through an octupole shape transition within the temperature range of 0.5-0.95 MeV, followed by another quadrupole shape transition from a quadrupole deformed shape to a spherical shape within a higher temperature range of 1.0-2.2 MeV [48]. Moreover, it should be noted that the transition temperatures are roughly proportional to the corresponding deformations at the ground states [49].

In this paper, shell corrections to both the internal energy and the free energy are discussed based on the singleparticle spectrum extracted from the axial CDFT model. This paper is organized as follows. In Section II, the finite temperature CDFT model along with the shell correction method are briefly introduced. In Section III, numerical details and checks are presented. In Section IV, the results and discussions regarding the shell corrections to the energy, free energy, and entropy, as well as their dependence on the temperature and axial deformation, are explored. Finally, a brief summary and some interesting perspectives are provided in Section V.

II. THEORETICAL FRAMEWORK

A. Finite-temperature CDFT+BCS model

In the nuclear covariant energy density functional with a point-coupling interaction, the starting point is the following effective Lagrangian density [50],

$$\mathcal{L} = \bar{\psi}(i\gamma_{\mu}\partial^{\mu} - m)\psi - \frac{1}{2}\alpha_{S}(\bar{\psi}\psi)(\bar{\psi}\psi) - \frac{1}{2}\alpha_{V}(\bar{\psi}\gamma_{\mu}\psi)(\bar{\psi}\gamma^{\mu}\psi) - \frac{1}{2}\alpha_{TV}(\bar{\psi}\vec{\tau}\gamma_{\mu}\psi)\cdot(\bar{\psi}\vec{\tau}\gamma^{\mu}\psi) - \frac{1}{3}\beta_{S}(\bar{\psi}\psi)^{3} - \frac{1}{4}\gamma_{S}(\bar{\psi}\psi)^{4} - \frac{1}{4}\gamma_{V}[(\bar{\psi}\gamma_{\mu}\psi)(\bar{\psi}\gamma^{\mu}\psi)]^{2} - \frac{1}{2}\delta_{S}\partial_{\nu}(\bar{\psi}\psi)\partial^{\nu}(\bar{\psi}\psi) - \frac{1}{2}\delta_{V}\partial_{\nu}(\bar{\psi}\gamma_{\mu}\psi)\partial^{\nu}(\bar{\psi}\gamma^{\mu}\psi) - \frac{1}{2}\delta_{TV}\partial_{\nu}(\bar{\psi}\vec{\tau}\gamma_{\mu}\psi)\cdot\partial^{\nu}(\bar{\psi}\vec{\tau}\gamma^{\mu}\psi) - \frac{1}{4}F^{\mu\nu}F_{\mu\nu} - e\bar{\psi}\gamma^{\mu}\frac{1-\tau_{3}}{2}\psi A_{\mu},$$
(1)

which is composed of a free nucleon term, four-fermion point-coupling terms, higher-order terms introduced for the effects of medium dependence, gradient terms to simulate the effects of a finite range, and electromagnetic interaction terms.

For the Lagrangian density \mathcal{L} , ψ is the Dirac spinor field of the nucleon with mass m, A_{μ} and $F_{\mu\nu}$ are respectively the four-vector potential and field strength tensor of the electromagnetic field, e is the charge unit for protons, and $\vec{\tau}$ is an isospin vector with τ_3 being its third component. The subscripts S, V, and T in the coupling constants α , β , γ , and δ indicate the scalar, vector, and isovector couplings, respectively. The isovector-scalar (TS) channel is neglected owing to its small contributions to the description of nuclear ground state properties. In the full text, as a convention, we mark the isospin vectors with arrows and the space vectors in bold.

In the framework of finite-temperature CDFT [48], the Dirac equation for a single nucleon reads

$$[\gamma_{\mu}(\mathrm{i}\partial^{\mu} - V^{\mu}(\mathbf{r})) - (m + S(\mathbf{r}))]\psi_{k}(\mathbf{r}) = 0, \qquad (2)$$

where ψ_k is the Dirac spinor, and

$$S(\mathbf{r}) = \Sigma_{\rm S},\tag{3}$$

$$V^{\mu}(\mathbf{r}) = \Sigma^{\mu} + \vec{\tau} \cdot \vec{\Sigma}^{\mu}_{\mathrm{TV}},\tag{4}$$

are respectively the scalar and vector potentials in terms of the isoscalar-scalar Σ_S , isoscalar-vector Σ^{μ} , and isovector-vector $\overline{\Sigma}^{\mu}_{TV}$ self-energies,

$$\Sigma_{\rm S} = \alpha_{\rm S} \rho_{\rm S} + \beta_{\rm S} \rho_{\rm S}^3 + \delta_{\rm S} \Delta \rho_{\rm S}, \tag{5}$$

$$\Sigma^{\mu} = \alpha_{\rm V} j^{\mu}_{\rm V} + \gamma_V (j^{\mu}_{\rm V})^3 + \delta_{\rm V} \Delta j^{\mu}_V + e A^{\mu}, \tag{6}$$

$$\vec{\Sigma}_{\rm TV}^{\mu} = \alpha_{\rm TV} \vec{J}_{\rm V}^{\mu} + \delta_{\rm TV} \Delta \vec{J}_{\rm V}^{\mu}.$$
(7)

The isoscalar density $\rho_{\rm S}$, isoscalar current $j_{\rm V}^{\mu}$, and isovector current $\vec{j}_{\rm TV}^{\mu}$ are represented as follows:

$$\rho_{\mathbf{S}}(\boldsymbol{r}) = \sum_{k} \bar{\psi}_{k}(\boldsymbol{r}) \psi_{k}(\boldsymbol{r}) \Big[v_{k}^{2} (1 - 2f_{k}) + f_{k} \Big], \tag{8}$$

$$f_{\mathrm{V}}^{\mu}(\boldsymbol{r}) = \sum_{k} \bar{\psi}_{k}(\boldsymbol{r}) \gamma^{\mu} \psi_{k}(\boldsymbol{r}) \Big[v_{k}^{2} (1 - 2f_{k}) + f_{k} \Big], \tag{9}$$

$$\vec{f}_{\mathrm{TV}}^{\mu}(\boldsymbol{r}) = \sum_{k} \bar{\psi}_{k}(\boldsymbol{r}) \vec{\tau} \gamma^{\mu} \psi_{k}(\boldsymbol{r}) \Big[v_{k}^{2} (1 - 2f_{k}) + f_{k} \Big], \qquad (10)$$

024107-2

where $v_k^2 (\mu_k^2 = 1 - v_k^2)$ is the BCS occupancy probability,

$$v_k^2 = \frac{1}{2} \left(1 - \frac{\varepsilon_k - \lambda}{E_k} \right),\tag{11}$$

$$\mu_k^2 = \frac{1}{2} \left(1 + \frac{\varepsilon_k - \lambda}{E_k} \right),\tag{12}$$

with λ being the Fermi surface and E_k being the quasiparticle energy.

At finite temperature, the occupation probability v_k^2 will be altered by the thermal occupation probability of quasiparticle states f_k , which is determined by temperature *T* as follows:

$$f_k = \frac{1}{1 + e^{E_k/k_{\rm B}T}},$$
(13)

where $k_{\rm B}$ is the Boltzmann constant.

In the BCS approach, the quasiparticle energy E_k can be calculated as

$$E_k = \sqrt{(\varepsilon_k - \lambda)^2 + \Delta_k}, \qquad (14)$$

where ε_k is the single-particle energy, and the Fermi surface (chemical potential) λ is determined by meeting the conservation condition for particle number N_q ,

$$N_q = 2\sum_{k>0} \left[v_k^2 (1 - 2f_k) + f_k \right],$$
(15)

and Δ_k is the pairing energy gap, which satisfies the gap equation,

$$\Delta_{k} = -\frac{1}{2} \sum_{k'>0} V^{pp}_{k\bar{k}k'\bar{k}'} \frac{\Delta_{k'}}{E_{k'}} (1 - 2f_{k'}).$$
(16)

At finite temperature, the Dirac equation, mean-field potential, densities and currents, as well as the BCS gap equation in the CDFT, are solved iteratively on a harmonic oscillator basis. After a convergence is achieved, a single-particle spectrum up to 30 MeV is extracted as an input to the following shell correction method.

B. Shell corrections

The shell corrections to the energy of a nucleus within the mean-field approximation is defined as

$$\delta E_{\text{shell}} = E_{\text{S}} - \widetilde{E},\tag{17}$$

where E_S is the sum of the single-particle energy ε_k of the occupied states calculated with the exact density of states $g_S(\varepsilon)$ in an axially deformed space,

$$E_{\rm S} = \sum_{\rm occ.} 2\varepsilon_k = \int_{-\infty}^{\lambda} \varepsilon g_{\rm S}(\varepsilon) \mathrm{d}\varepsilon, \qquad (18)$$

$$g_{\rm S}(\varepsilon) = \sum_{k} 2\delta(\varepsilon - \varepsilon_k), \tag{19}$$

and \widetilde{E} is the average energy calculated with the averaged density of states $\widetilde{g}(\varepsilon)$,

$$\widetilde{E} = \int_{-\infty}^{\widetilde{\lambda}} \widetilde{\varepsilon g}(\varepsilon) \mathrm{d}\varepsilon, \qquad (20)$$

$$\widetilde{g}(\varepsilon) = \frac{1}{\gamma} \int_{-\infty}^{+\infty} f\left(\frac{\varepsilon' - \varepsilon}{\gamma}\right) g_{\rm S}(\varepsilon') \mathrm{d}\varepsilon', \qquad (21)$$

where $\tilde{\lambda}$ is a smoothed Fermi surface, γ is the smoothing parameter, and f(x) is the Strutinsky smoothing function,

$$f(x) = \frac{1}{\sqrt{\pi}} e^{-x^2} L_M^{1/2}(x^2), \qquad (22)$$

with $L_M^{1/2}(x^2)$ being the *M*-order generalized Laguerre polynomial.

At finite temperature T, Eqs. (17)-(21) for the shell corrections can be generalized in a straightforward manner, i.e., [12],

$$\delta E_{\text{shell}}(T) = E(T) - \widetilde{E}(T), \qquad (23)$$

where for the energy E(T) of a system of independent particles at finite temperature,

$$E(T) = \sum_{\varepsilon_k}^{\lambda} 2\varepsilon_k n_k^T, \qquad (24)$$

$$n_k^T = \frac{1}{1 + \mathrm{e}^{(\varepsilon_k - \lambda)/T}}.$$
 (25)

For the average energy $\widetilde{E}(T)$,

$$\widetilde{E}(T) = \int_{-\infty}^{\widetilde{\lambda}} \varepsilon \widetilde{g}(\varepsilon) n_{\varepsilon}^{T} d\varepsilon, \qquad (26)$$

$$n_{\varepsilon}^{T} = \frac{1}{1 + e^{(\varepsilon_{\varepsilon} - \widetilde{\lambda})/T}}.$$
 (27)

The chemical potentials λ and $\tilde{\lambda}$ are conserved by the number of neutrons (protons),

$$\sum_{k} 2n_{k}^{T} = \int_{-\infty}^{\widetilde{\lambda}} \mathrm{d}\varepsilon \widetilde{g}(\varepsilon) n_{\varepsilon}^{T} = N_{q}.$$
⁽²⁸⁾

The shell corrections to entropy S and free energy F at finite temperature read

$$\delta S_{\text{shell}}(T) = S(T) - \overline{S}(T), \qquad (29)$$

$$\delta F_{\text{shell}}(T) = F(T) - F(T), \qquad (30)$$

and are related to each other as

$$\delta F_{\text{shell}}(T) = \delta E_{\text{shell}}(T) - T\delta S_{\text{shell}}(T).$$
(31)

For the entropy $S_{\text{shell}}(T)$, the standard definition for the system of independent particles is adopted,

$$S(T) = -k_{\rm B} \sum_{k} 2[n_k^T \ln n_k^T + (1 - n_k^T) \ln(1 - n_k^T)].$$
(32)

The average part of S(T) is defined in an analogous manner by replaying the sum in Eq. (32) by the integral,

$$\widetilde{S}(T) = -k_{\rm B} \int_{-\infty}^{+\infty} \widetilde{g}(\varepsilon) [n_{\varepsilon}^T \ln n_{\varepsilon}^T + (1 - n_{\varepsilon}^T) \ln(1 - n_{\varepsilon}^T)] d\varepsilon.$$
(33)

III. NUMERICAL DETAILS AND CHECKS

Taking the nucleus ¹⁴⁴Sm with neutron shell closure as an example, the single-particle spectrum is calculated using the density functional PC-PK1 [50]. For the pairing correlation, the δ pairing force $V(\mathbf{r}) = V_q \delta(\mathbf{r})$ is adopted, where the pairing strengths V_q are taken as -349.5 and -330.0 MeV·fm³ for neutrons and protons, respectively. A smooth energy-dependent cutoff weight is introduced to simulate the effect of the finite range in the evaluation of the local pair density. Further details can be found in Ref. [48].

At the mean-field level, the internal binding energies E at different axial-symmetric shapes can be obtained by applying constraints with a quadrupole deformation β_2 ,

$$\langle H' \rangle = \langle H \rangle + \frac{1}{2}C(\langle \hat{Q}_2 \rangle - \mu_2)^2, \qquad (34)$$

where *C* is a spring constant, $\mu_2 = \frac{3AR^2}{4\pi}\beta_2$ is the given quadrupole moment with nuclear mass number *A* and radius *R*, and $\langle \hat{Q}_2 \rangle$ is the expectation value of quadrupole moment operator $\hat{Q}_2 = 2r^2P_2(\cos\theta)$.

The free energy is evaluated by F = E - TS. For con-

venience, the temperature used is k_BT in units of MeV, and the entropy applied is S/k_B , which is unitless.

First, a numerical check of the binding energy convergence based on size is conducted. In Fig. 1, the average binding energy as a function of the major shell number of the harmonic oscillator basis N_f is plotted. The binding energy is stable against the major shell number beginning from $N_f = 16$ and is thus fixed as a proper number. Further checks at different temperatures T = 0.0 - 2.0 MeV showthatthetemperaturehasaslighteffectontheconvergence.

Second, the mandatory plateau condition for the shell correction method is checked. The shell correction energy should be insensitive to the smoothing parameter γ and the order of the generalized Laguerre polynomial M, i.e.,

$$\frac{\partial \delta E_{\text{shell}}(T)}{\partial \gamma} = 0, \qquad \frac{\partial \delta E_{\text{shell}}(T)}{\partial M} = 0.$$
(35)

In Fig. 2, the shell correction energy as a function of

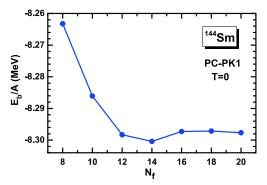


Fig. 1. (color online) Average binding energy E_b/A as a function of the major shell number of the harmonic oscillator basis N_f obtained by the finite temperature CDFT+BCS calculations using the PC-PK1 density functional at zero temperature.

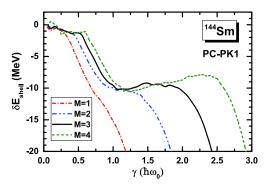


Fig. 2. (color online) Neutron shell correction energy δE_{shell} as a function of the smoothing parameter γ and the order of the generalized Laguerre polynomial *M* for ¹⁴⁴Sm obtained by the finite temperature CDFT+BCS calculations using PC-PK1 density functional at zero temperature. The four different curves correspond to the orders M = 1, 2, 3, and 4, respectively.

the above parameters γ and M for ¹⁴⁴Sm is plotted. The unit of the smoothing range γ is $\hbar\omega_0 = 41A^{-1/3}(1\pm \frac{1}{3}\frac{N-Z}{A})$ MeV, where the plus (minus) sign holds for neutrons (protons). It can be seen from Fig. 2 that the optimal values are $\gamma = 1.3 \ \hbar\omega_0$ and M = 3, which are consistent with previous relativistic calculations [35, 36].

IV. RESULTS AND DISCUSSION

The free energy curves at temperatures 0, 0.4, 0.8, 1.2, 1.6 and 2.0 MeV for ¹⁴⁴Sm are plotted in Fig. 3. The nucleus ¹⁴⁴Sm has spherical minima for all temperatures, which are consistent with the shell closure at neutron number N = 82. The energy curve is hard against the deformation near the spherical region. In addition, at low temperatures, a local minimum occurs at approximately $\beta_2 = 0.7$ and a flat minimum occurs at approximately $\beta_2 = -0.4$. However, it is shown that the fine details on the potential energy curves are washed out with increases in temperatures above T = 1.2 MeV, whereas the relative structures are maintained well at low temperatures.

Furthermore, the shell corrections to the energy, entropy, and free energy as functions of quadrupole deformation β_2 at various temperatures *T* are shown in Fig. 4. The shell correction to the energy δE_{shell} shows a deep valley at the spherical region demonstrating a strong shell effect. In addition, the valley becomes deeper for $T \leq 0.8$ MeV and then shallower with increasing temperature, whereas the two peaks decrease dramatically after T = 0.4MeV. The peaks and valleys on the δE_{shell} curve are basically consistent with details of the free energy curve in Fig. 3. In Fig. 4(b), the entropy shell correction curve $T\delta S_{\text{shell}}$ changes slightly. The corresponding amplitudes are generally much smaller compared with those of δE_{shell} . As the difference between δE_{shell} and $T\delta S_{\text{shell}}$, the curves of shell correction to the free energy δF_{shell} in Fig. 4(c) have similar shapes as δE_{shell} . By contrast, with increasing temperature, both the peaks and valleys of δF_{shell} diminish gradually. Similar to the shell correction at zero temperature, applying a shell correction at finite temperature is a good way to quantify the shell effects, which provide rich information.

For the minimum states of ¹⁴⁴Sm corresponding to increases in temperatures up to 4 MeV, the shell corrections to the energy δE_{shell} , entropy $T\delta S_{\text{shell}}$, and free en-

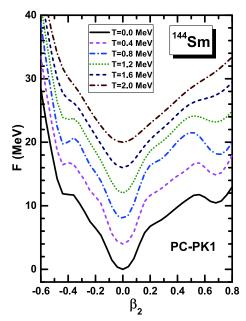


Fig. 3. (color online) The relative free energy curves for ¹⁴⁴Sm at different temperatures in the range of 0 to 2 MeV with a step of 0.4 MeV obtained by the constrained CDFT+BCS calculations using the PC-PK1 energy density functional. The ground state free energy at zero temperature is set to zero and is shifted up by 4 MeV for every 0.4 MeV temperature rise.

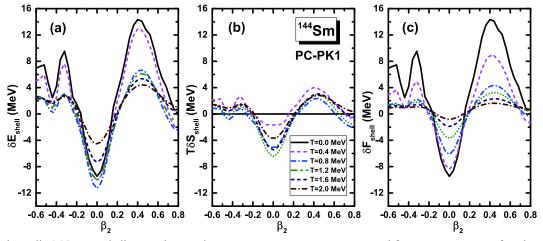


Fig. 4. (color online) Neutron shell corrections to the energy δE_{shell} , entropy $T\delta S_{\text{shell}}$, and free energy δF_{shell} as functions of quadrupole deformation β_2 for ¹⁴⁴Sm at different temperatures from 0 to 2 MeV with steps of 0.4 MeV obtained by the constrained CDFT+BCS calculations using PC-PK1 energy density functional.

ergy δE_{shell} are shown in Fig. 5. The non-monotonous behavior of δE_{shell} with respect to temperature is significantly different from the exponential fading. The δE_{shell} first decreases and then increases, monotonously approaching zero at high temperatures. This is consistent with the Woods-Saxon potential calculations carried out in Ref. [12]. In Ref. [8], a piecewise temperature-dependent factor is multiplied by the shell correction δE_{shell} . The factor remains one for low temperatures below 1.65 MeV and then decreases exponentially. Here, the absolute amplitude first enlarges to approximately 120% at a temperature of 0.8 MeV and then bounces back to approximately 90% above 1.65 MeV. For this low temperature range, such behavior is roughly consistent with that in Ref. [8]. The exponential fading holds true for high temperatures for the current case and in Refs. [8] and [12].

Because δE_{shell} is related to single-particle energy ε_k , Fermi surface λ , smoothed Fermi surface λ , and temperature *T* according to Eqs. (23)-(27), the single particle levels near the neutron Fermi surface against the temperature for ¹⁴⁴Sm is plotted in Fig. 6. It is shown that the spectrum is almost constant within the region of T < 0.8MeV and only changes slightly at high temperature. Meanwhile, both the original Fermi surface λ and the smoothed surface λ decrease synchronically with increasing temperatures. Thus, excluding ε_k , λ , and λ , the contribution directly from the temperature may play an important role in the behavior of the obtained shell correction to energy δE_{shell} , as plotted in Fig. 5.

The shell correction to the free energy δF_{shell} increases monotonously and approaches zero at high temperatures. The shell correction to the entropy $T\delta S_{\text{shell}}$ behaves similar to δE_{shell} . For comparison, the fitted shell corrections to free energy δF_{shell} and entropy $T\delta S_{\text{shell}}$ in the Bohr-Mottelson form [7] are also plotted as dashed

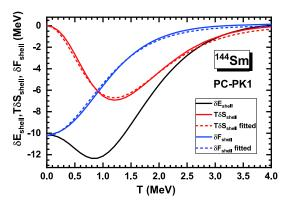


Fig. 5. (color online) The temperature dependence of the shell corrections to the energy δE_{shell} (black line), entropy $T\delta S_{\text{shell}}$ (red line), and free energy δF_{shell} (blue line) with corresponding fitted empirical Bohr-Mottelson forms [7] (dashed lines) for the states with minimum free energy in ¹⁴⁴Sm shown in Fig. 3 obtained using the constrained CDFT+BCS calculations applying the PC-PK1 energy density functional.

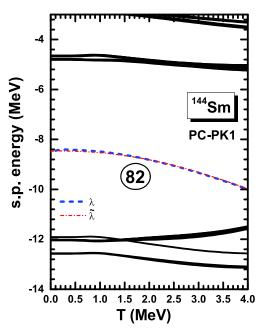


Fig. 6. (color online) Neutron single-particle levels as a function of temperature for ¹⁴⁴Sm obtained by the constrained CDFT+BCS calculations using PC-PK1 energy density functional. The blue dashed line and red dash-dotted line represent the original and smoothed Fermi surfaces, respectively.

lines in Fig. 5. The Bohr-Mottelson [7] form for the shell correction to the free energy δF_{shell} is expressed as

$$\delta F_{\text{shell}}(T)/\delta F_{\text{shell}}(0) = \Psi_{\text{BM}}(T) = \frac{\tau}{\sinh(\tau)},$$
 (36)

where $\tau = c_0 \cdot 2\pi^2 T/\hbar\omega_0$ with the fitting parameter $c_0 = 2.08$. Similar to δF_{shell} , $T\delta S_{\text{shell}}$ can also be approximated as

$$T\delta S_{\text{shell}}(T)/\delta F_{\text{shell}}(0) = \frac{T\delta S_0[\tau \coth(\tau) - 1]}{\sinh(\tau)},$$
 (37)

when introducing the additional parameter $\delta S_0 = 2.15$. With these two empirical formula, the shell corrections to the energy δE_{shell} as the sum of δF_{shell} and $T\delta S_{\text{shell}}$ take the following form,

$$\delta E_{\text{shell}}(T) = \delta E_{\text{shell}}(0) \frac{\tau + T \delta S_0[\tau \coth(\tau) - 1]}{\sinh(\tau)}, \qquad (38)$$

noting that $\delta E_{\text{shell}}(0)$ equals $\delta F_{\text{shell}}(0)$. From Fig. 5, it can be clearly seen that both the shell corrections to the free energy δF_{shell} and the entropy $T\delta S_{\text{shell}}$ can be approximated well using the Bohr-Mottelson forms.

For more evidence, the same temperature dependence of the shell correction, for both neutrons and protons, is explored in other closed-shell nuclei. In Fig. 7, the shell corrections to the energy δE_{shell} , entropy

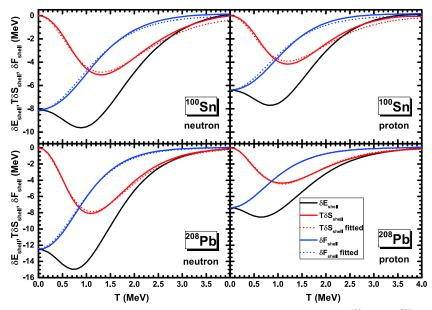


Fig. 7. (color online) Same as Fig. 5, but for neutrons and protons in ¹⁰⁰Sn and ²⁰⁸Pb.

 $T\delta S_{\text{shell}}$, and free energy δF_{shell} in ¹⁰⁰Sn and ²⁰⁸Pb with the corresponding fitted empirical Bohr-Mottelson forms are plotted. In general, the curve shapes for all quantities are extremely similar to those of ¹⁴⁴Sm in Fig. 5, proving the same temperature dependence. In addition, the fitting parameters c_0 for the neutron and proton shell corrections to the free energy δF_{shell} of ¹⁰⁰Sn and ²⁰⁸Pb are 1.90, 2.08, 2.24, and 2.28, respectively, which are close to those of ¹⁴⁴Sm 2.08. For the neutron and proton shell corrections to the entropy $T\delta S_{\text{shell}}$, the values of parameter δS_0 are 1.78, 2.00, 2.23, and 2.16, respectively, which are close to those of ¹⁴⁴Sm 2.15. It was demonstrated that the Bohr-Mottelson forms describe well the shell corrections for closed-shell nuclei.

V. SUMMARY AND PERSPECTIVES

The temperature dependence of the shell corrections to the energy δE_{shell} , entropy $T\delta S_{\text{shell}}$, and free energy δE_{shell} was studied by employing the covariant density functional theory with the PC-PK1 density functional for a closed shell nucleus ¹⁴⁴ Sm. For numerical checks of the harmonic oscillator basis size, the major shell number is set to $N_f = 16$. The plateau condition is satisfied by $\gamma = 1.3 \ \hbar\omega_0$ and M = 3.

The fine details of the potential energy curves of free energy F are washed out with increases in temperatures above T = 1.2 MeV, whereas the relative structures are maintained well at low temperatures. Unlike the widely

used exponential dependence, δE_{shell} exhibits a nonmonotonous behavior. First, it decreases to a certain degree, approaching 0.8 MeV, and then dissipates exponentially, where the direct contribution from the temperature may play an important role. Such a result is consistent with the Woods-Saxon potential calculations carried out in Ref. [12]. In addition, the shell corrections to both free energy δF_{shell} and entropy can be approximated well us-Bohr-Mottelson ing the form $\tau/\sinh(\tau)$ and $[\tau \coth(\tau) - 1]/\sinh(\tau)$, where $\tau \propto T$. Further studies on shell corrections in other closed-shell nuclei, ¹⁰⁰Sn and ²⁰⁸Pb, were conducted, and the same temperature dependencies were obtained.

It was demonstrated that the shell correction at finite temperatures is a good tool for quantifying the shell effects and provides rich information. Thus, in future, open shell nuclei will also be explored, in which the shell correction to the pairing energy in the BCS framework should be explicitly considered. This is implemented in Ref. [12] with constant pairing strength *G*. For the δ -force BCS pairing, the development of the shell correction method is under way.

ACKNOWLEDGMENTS

The theoretical calculation was supported by the nuclear data storage system in Zhengzhou University. The authors appreciate the partial numerical work performed by ChuanXu Zhao.

References

[1]

- V. M. Strutinsky, Nucl. Phys. A 95, 420 (1967)
- [2] V. M. Strutinsky, Nucl. Phys. A 122, 1 (1968)
- [3] P. Möller, D. G. Madland, A. J. Sierk *et al.*, Nature (London) **409**, 785 (2000)

- J. Randrup and P. Möller, Phys. Rev. C 88, 064606 (2013) [4]
- 51 W. D. Myers and W. J. Swiatecki, Nucl. Phys. 81, 1 (1966)
- [6] A. V. Ignatyuk, G. N. Smirenkin, and A. S. Tishin, Sov. J. Nucl. Phys. 21, 255 (1975)
- A. Bohr and B. Mottelson, Nuclear Structure, Vol. 2 [7] (Benjamin, New York, 1975), p. 607 A. D. Arrigo, G. Giardina, M. Herman et al., J. Phys. G:
- [8] Nucl. Part. Phys. 20, 365 (1994)
- S. Goriely, Nucl. Phys. A 605, 28 (1996)
- [10] B. Nerlo-Pomorska, K. Pomorski, J. Bartel et al., Phys. Rev. C 66, R051302 (2002)
- A. E. L. Dieperink and P. Van Isacker, Eur. Phys. J. A 42, [11] 269 (2009)
- F. A. Ivanyuk, C. Ishizuka, M. D. Usang et al., Phys. Rev. [12] **C 97**, 054331 (2018)
- A. V. Ignatyuk, G. N. Smirenkin, and A. S. Tishin, Sov. J. [13] Nucl. Phys. 21, 255 (1975)
- [14] R. Capote, M. Hermann, P. Oblozinský et al., Nucl. Data Sheets 110, 3107 (2009)
- P. Ring, Prog. Part. Nucl. Phys. 37, 193 (1996) [15]
- [16] D. Vretenar, A. V. Afanasjev, G. A. Lalazissis et al., Phys. Rep. 409, 101 (2005)
- J. Meng, H. Toki, S.-G. Zhou et al., Prog. Part. Nucl. Phys. [17] 57, 470 (2006)
- [18] J. Meng (ed.), Relativistic Density Functional for Nuclear Structure, International Review of Nuclear Physics, Vol. 10 (World Scientific, Singapore, 2016)
- [19] W. Zhang, J. Meng, S. Q. Zhang et al., Nucl. Phys. A 753, 106 (2005)
- [20] A. Sobiczewski and K. Pomorski, Prog. Part. Nucl. Phys. 58, 292 (2007)
- N. Wang, E.-G. Zhao, W. Scheid et al., Phys. Rev. C 85, [21] 041601(R) (2012)
- W. Zhang, Z. P. Li, and S. Q. Zhang, Phys. Rev. C 88, [22] 054324 (2013)
- B.-N. Lu, J. Zhao, E.-G. Zhao et al., Phys. Rev. C 89, [23] 014323 (2014)
- H.-Z. Liang, J. Meng, and S.-G. Zhou, Phys. Rep. 570, 1 [24] (2015)
- T.-T. Sun, W.-L. Lu, and S.-S. Zhang, Phys. Rev. C 96, [25] 044312 (2017)
- [26] T.-T. Sun, W.-L. Lu, L. Qian et al., Phys. Rev. C 99, 023004 (2019)

- C. Chen, Z. P. Li, Y.-X. Li et al., Chin. Phys. C 44, 084105 [27] (2020)
- [28] T.-T. Sun, L. Qian, C. Chen et al., Phys. Rev. C 101, 014321 (2020)
- T.-T. Sun, E. Hiyama, H. Sagawa et al., Phys. Rev. C 94, [29] 064319 (2016) B.-N. Lu, E.-G. Zhao, and S.-G. Zhou, Phys. Rev. C 84, [30]
- 014328 (2011) [31] B.-N. Lu, E. Hiyama, H. Sagawa et al., Phys. Rev. C 89,
- 044307 (2014) [32] S.-H. Ren, T.-T. Sun, and W. Zhang, Phys. Rev. C 95,
- 054318 (2017)
- [33] Z.-X. Liu, C.-J. Xia, W.-L. Lu et al., Phys. Rev. C 98, 024316 (2018)
- [34] T.-T. Sun, C.-J. Xia, S.-S. Zhang et al., Chin. Phys. C 42, 025101 (2018)
- [35] W. Zhang, S. S. Zhang, S. Q. Zhang et al., Chin. Phys. Lett. 20, 1694 (2003)
- [36] Y. F. Niu, H. Z. Liang, and J. Meng, Chin. Phys. Lett. 26, 032103 (2009)
- [37] P. Jiang, Z. M. Niu, Y. F. Niu et al., Phys. Rev. C. 98, 064323 (2018)
- C. Bloch and C. Dedominicis, Nucl. Phys. 7(5), 459 (1958) [38]
- [39] G. Sauer, H. Chandra, and U. Mosel, Nucl. Phys. A 264, 221 (1976)
- [40] M. Brack and P. Quentin, Phys. Lett., B 52: 159 (1974); Phys. Scr., A 10: 163 (1974)
- [41] P. Quentin and H. Flocard, Annu. Rev. Nucl. Part. Sci. 28, 523 (1978)
- [42]
- A. L. Goodman, Nucl. Phys. A **352**, 30 (1981) B. K. Agrawal, Tapas Sil, J. N. De *et al.*, Phys. Rev. C **62**, [43] 044307 (2000)
- [44] B. K. Agrawal, Tapas Sil, S. K. Samaddar et al., Phys. Rev. C 63, 024002 (2001)
- [45] Y. F. Niu, Z. M. Niu, N. Paar et al., Phys. Rev. C 88, 034308 (2013)
- [46] J. J. Li, J. Margueron, W. H. Long et al., Phys. Rev. C 92, 014302 (2015)
- W. Zhang and Y. F. Niu, Chin. Phys. C 41, 094102 (2017) [47]
- [48] W. Zhang and Y. F. Niu, Phys. Rev. C 96, 054308 (2017) Ī49Ī
- W. Zhang and Y. F. Niu, Phys. Rev. C 97, 054302 (2018)
- [50] P. W. Zhao, Z. P. Li, J. M. Yao et al., Phys. Rev. C 82, 054319 (2010)