Searches for the technicolor signatures via $gg \rightarrow W^{\pm} \pi_t^{\mp}$ at the Large Hadron Collider^{*}

HUANG Jin-Shu(黄金书)^{1,2;1)} SONG Tai-Ping(宋太平)¹ WANG Shuai-Wei(王帅伟)¹ LU Gong-Ru(鲁公儒)^{2;2)}

¹ College of Physics and Electronic Engineering, Nanyang Normal University, Nanyang 473061, China

² College of Physics and Information Engineering, Henan Normal University, Xinxiang 453007, China

Abstract: In this paper, we calculate the production of a charged top pion in association with a W boson via gg fusion at CERN's Large Hadron Collider in the context of the topcolor assisted technicolor model. We find that the total cross section of $pp \rightarrow gg \rightarrow W^{\pm}\pi_t^{\mp}$ is several dozen femtobarns with reasonable values of the parameters, and the total cross section of $pp \rightarrow W^{\pm}\pi_t^{\mp}$ can reach a few hundred femtobarns when we consider the sum of the contributions of these two parton subprocesses, $gg \rightarrow W^{\pm}\pi_t^{\mp}$ and $b\bar{b} \rightarrow W^{\pm}\pi_t^{\mp}$.

Key words: topcolor assisted technicolor, top pion, cross section, large hadron collider

PACS: 12.60.Nz, 14.70.Dj, 14.80.Cp **DOI:** 10.1088/1674-1137/35/8/004

1 Introduction

The search for Higgs bosons and new physics particles, and the study of their properties, are among the prime objectives of the Large Hadron Collider (LHC) [1]. In the Standard Model (SM), a single neutral Higgs boson is predicted as a direct consequence of the mechanism of electroweak symmetry breaking (EWSB). Moreover, charged Higgs bosons are predicted in extended versions of the SM, such as the minimal supersymmetric standard model (MSSM). Since the discovery of such an additional Higgs boson will be the evidence of new physics beyond the SM, there is increasing interest in theoretical and experimental studies to provide the basis for its accurate exploration.

Recently, lots of studies of neutral or charged Higgs production at the LHC have been finished [2]. For the production of a charged Higgs boson in association with a W boson in the MSSM, Ref. [3] investigates $b\bar{b} \rightarrow W^{\pm}H^{\mp}$ at the tree level and $gg \rightarrow W^{\pm}H^{\mp}$ at one loop. The electroweak corrections and QCD corrections to $b\bar{b} \rightarrow W^{\pm}H^{\mp}$ have already been calculated in Ref. [4], which shows that a favorable scenario for $W^{\pm}H^{\mp}$ associated production would be characterized by the conditions that $m_{\rm H} > m_{\rm t} - m_{\rm b}$, and that $\tan\beta$ are either close to unity or of order $m_{\rm t}/m_{\rm b}$, then the H^{\pm} bosons could not spring from on-shell top quarks and could be copiously produced at hadron colliders. A complete one-loop calculation of the loop-induced subprocess $gg \rightarrow W^{\pm}H^{\mp}$ is presented in the framework of the MSSM [5], which shows that the cross section of $gg \rightarrow W^{\pm}H^{\mp}$ can be comparable to that of $b\bar{b} \rightarrow W^{\pm}H^{\mp}$ due to the large number of gluons in the high energy proton beams at the LHC.

Technicolor theory [6] is one of the important candidates for probing new physics beyond the SM, especially the topcolor assisted technicolor (TC2) model proposed by C. T. Hill [7] – this combines technicolor with topcolor, with the former being mainly responsible for EWSB and the latter for generating a major part of the top quark mass. If technicolor is actually responsible for EWSB, there are strong phenomenological arguments that its energy scale is at most a few hundred GeV and that the lightest technicolor pions are within reach of the ATLAS and CMS experiments at the LHC [8]. The TC2 model predicts

Received 4 November 2010, Revised 15 November 2010

^{*} Supported by National Natural Science Foundation of China (10975047, 10979008), Natural Science Foundation of Henan Province (092300410205,102300410210) and Scientific Research Foundation of Nanyang Normal University (ZX2011008)

¹⁾ E-mail: jshuang@foxmail.com

 $^{2) \}verb"E-mail:lugongru@sina.com"$

[©]2011 Chinese Physical Society and the Institute of High Energy Physics of the Chinese Academy of Sciences and the Institute of Modern Physics of the Chinese Academy of Sciences and IOP Publishing Ltd

three top pions (π_t^0, π_t^{\pm}) , one top Higgs (h_t^0) and the new gauge bosons (Z', B) with large Yukawa couplings to the third generation quarks, so these new particles can be regarded as a typical feature of this model. Lots of signals of this model have already been studied in the work environment of linear colliders and hadron-hadron colliders [9], but most attention has been focused on the neutral top pion and new gauge bosons. Here we wish to discuss the prospects of charged top pions.

For the production of a charged top pion in association with a W boson at the LHC, there are mainly two partonic subprocesses that contribute to the hadronic cross section pp $\rightarrow W^{\pm}\pi_t^{\mp}$: the bb̄ annihilation and the gg fusion. Ref. [10] has already studied the process of $W^{\pm}\pi_t^{\mp}$ associated production via bb̄ annihilation at the tree level and the one-loop, which shows that the total cross section $\sigma(p\bar{p} \rightarrow b\bar{b} \rightarrow W^{\pm}\pi_t^{\mp})$ is rather large when π_t^{\pm} is not very heavy. In this paper, we shall discuss the production of top pions π_t^{\pm} in association with SM gauge bosons W^{\mp} via gg fusuion, including the contributions arising from top pions π_t^0 , π_t^{\pm} and top Higgs h_t^0 , to search for new physics particles and test the TC2 model.

2 The partonic process $gg \rightarrow W^- \pi_t^+$

In the TC2 model, there is no tree-level contribution to the subprocess $gg \to W^- \pi_t^+$. This process is induced at the one-loop level by diagrams with quarkloops. The quark-loop diagrams can be subdivided into box-type diagrams and into triangle diagrams. In each box diagram, the quarks in the loop couple directly to the outgoing charged Higgs boson π_t^+ , while in the triangle diagrams the quarks couple to one of the neutral top pion and top Higgs boson. The Feynman diagrams of the process $gg \to W^{\pm}\pi_t^{\mp}$ are shown in Fig. 1. The relevant Feynman rules are given in Refs. [7, 11].

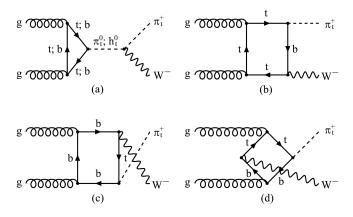


Fig. 1. Feynman diagrams for the technicolor correction to the $gg \rightarrow W^{-}\pi_{t}^{+}$ process.

In our kinematical conventions, the momenta of the initial state gluons, p_1 and p_2 , are chosen as incoming and outgoing for the momenta, k_1 and k_2 , of the final state particles

$$g(p_1, a, \sigma_1) + g(p_2, b, \sigma_2) \to W^-(k_1, \lambda) + \pi^+(k_2), (1)$$

Besides being characterized by their momenta, the initial state gluons are characterized by their color indices a, b and their helicities σ_1 , $\sigma_2(=\pm 1)$, and the final state W boson is characterized by its helicity $\lambda(=0,\pm 1)$.

The Mandelstam variables are defined as

$$\hat{s} = (p_1 + p_2)^2 = (k_1 + k_2)^2,$$

$$\hat{t} = (p_1 - k_1)^2 = (p_2 - k_2)^2,$$

$$\hat{u} = (p_1 - k_2)^2 = (p_2 - k_1)^2,$$
(2)

with obeying

$$\hat{s} + \hat{t} + \hat{u} = m_{\rm W}^2 + m_{\pi_{\rm t}}^2. \tag{3}$$

Using the relation

$$\sum_{a,b=1}^{8} \left[\operatorname{Tr}\left(\frac{\lambda^a}{2} \frac{\lambda^b}{2}\right) \right]^2 = 2, \qquad (4)$$

we can write the spin- and color-averaged cross section for the parton process

$$\frac{\mathrm{d}\hat{\sigma}}{\mathrm{d}t} = \frac{1}{16\pi\hat{s}^2} \sum_{\lambda=0,\pm 1} \frac{1}{4} \sum_{\sigma_1,\sigma_2=\pm 1} \frac{1}{32} \left| M_{\sigma_1\sigma_2\lambda} \right|^2, \quad (5)$$

which contains the helicity amplitudes

$$M_{\sigma_1 \sigma_2 \lambda} = \varepsilon^{\mu}_{\sigma_1}(p_1) \varepsilon^{\nu}_{\sigma_2}(p_2) \varepsilon^{\rho}_{\lambda}(k_1) \tilde{M}_{\mu\nu\rho}, \qquad (6)$$

where $\varepsilon_{\sigma_1}^{\mu}(p_1)$, $\varepsilon_{\sigma_2}^{\nu}(p_2)$, $\varepsilon_{\lambda}^{\rho}(k_1)$ are the polarization vectors for the incoming gluons and outgoing W bosons, respectively.

In the parton center-of-mass (CM) frame, the momenta may be expressed by

$$p_{1}^{\mu} = \left(\frac{\sqrt{\hat{s}}}{2}, 0, 0, \frac{\sqrt{\hat{s}}}{2}\right), \ p_{2}^{\mu} = \left(\frac{\sqrt{\hat{s}}}{2}, 0, 0, -\frac{\sqrt{\hat{s}}}{2}\right),$$
(7)
$$k_{1}^{\mu} = \left(E_{W}, \vec{p}_{W}\right) = \left(E_{W}, |\vec{p}_{W}|\sin\theta, 0, |\vec{p}_{W}|\cos\theta\right),$$
(8)

and then the polarization vectors are given by

$$\varepsilon^{\mu}_{\sigma_1}(p_1) = \frac{1}{\sqrt{2}}(0, 1, \mathrm{i}\sigma_1, 0),$$
 (9)

$$\varepsilon^{\mu}_{\sigma_2}(p_2) = \frac{1}{\sqrt{2}}(0, 1, -i\sigma_1, 0),$$
 (10)

and

$$\varepsilon_{\lambda=0}^{\mu}(k_1) = \left(\frac{|\vec{p}_{\rm W}|}{m_{\rm W}}, \frac{E_{\rm W}}{m_{\rm W}}\sin\theta, 0, \frac{E_{\rm W}}{m_{\rm W}}\cos\theta\right), \quad (11)$$

$$\varepsilon^{\mu}_{\lambda=\pm 1}(k_1) = \frac{1}{\sqrt{2}}(0, i\lambda\cos\theta, 1, -i\lambda\sin\theta).$$
(12)

The remaining tensor $\tilde{M}_{\mu\nu\rho}$ can be expressed in terms of three- and four-point scalar integrals [12], and their analytical expressions are tedious, so we do not present them.

Finally, the integrated partonic cross section for the process $gg \to W^{\pm} \pi_t^{\mp}$ is

$$\hat{\sigma}(\hat{s}) = \int_{\hat{t}_{-}}^{\hat{t}_{+}} \mathrm{d}\hat{t} \frac{\mathrm{d}\hat{\sigma}}{\mathrm{d}\hat{t}},\tag{13}$$

with

$$\hat{t}_{\pm} = \frac{m_{\rm W}^2 + m_{\pi_{\rm t}}^2 - \hat{s}}{2} \\ \pm \frac{1}{2} \sqrt{[\hat{s} - (m_{\rm W} + m_{\pi_{\rm t}})^2] [\hat{s} - (m_{\rm W} - m_{\pi_{\rm t}})^2]}.$$
(14)

The total hadronic cross section for $pp \rightarrow gg \rightarrow W^{\pm}\pi_t^{\mp}$ can be obtained by folding the subprocess cross section $\hat{\sigma}$ with the parton luminosity [3]

$$\sigma(s) = \int_{(m_{\rm W}+m_{\pi_{\rm t}})/\sqrt{s}}^{1} \mathrm{d}z \frac{\mathrm{d}L}{\mathrm{d}z} \hat{\sigma}(\mathrm{gg} \to \mathrm{W}^{\pm}\pi_{\rm t}^{\mp} \text{ at } \hat{s} = z^{2}s).$$
(15)

Here, \sqrt{s} and $\sqrt{\hat{s}}$ are the CM energies of the pp and gg states, respectively, and dL/dz is the parton luminosity, defined as [3, 4]

$$\frac{\mathrm{d}L}{\mathrm{d}z} = 2z \int_{z^2}^{1} \frac{\mathrm{d}x}{x} g(x,\mu) g(z^2/x,\mu), \qquad (16)$$

where $g(x,\mu)$ and $g(z^2/x,\mu)$ are the gluon parton distribution functions.

3 Numerical results and conclusions

We are now in a position to explore the phenomenological implications of our results. The SM input parameters for our numerical analysis are $G_{\rm F} =$ $1.16639 \times 10^{-5} \text{ GeV}^{-2}$, $m_{\rm W} = 80.399 \text{ GeV}$, $m_{\rm Z} =$ 91.1876 GeV, $m_{\rm t} = 172.0 \text{ GeV}$, and $m_{\rm b} = 4.19 \text{ GeV}$ [13]. We use LoopTools [14] and the CTEQ6M parton distribution function [15] with $\mu = \sqrt{s}/2$. The parameter ε and the masses of top pion $\pi_{\rm t}^0$, $\pi_{\rm t}^{\pm}$ and top Higgs $h_{\rm t}^0$ are all model-dependent [7]. We select them as free parameters, and take

$$0.03 \leq \varepsilon \leq 0.1, \ 200 \ \text{GeV} \leq m_{\pi_t} \leq 600 \ \text{GeV}, \ (17)$$

and $m_{\rm h_t} = 150$, 250 GeV to estimate the total cross section of $W^{\pm}\pi_t^{\mp}$ associated production at the LHC. We sum over the final states $W^{+}\pi_t^{-}$ and $W^{-}\pi_t^{+}$ considering their symmetry. The final numerical results are summarized in Figs. 2–4.

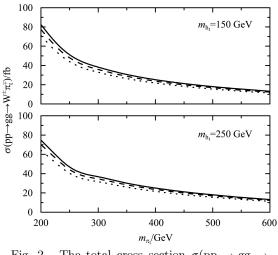
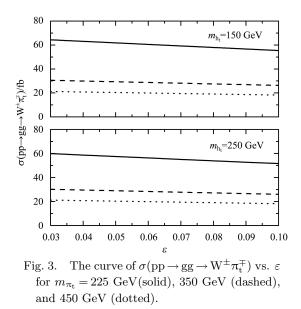


Fig. 2. The total cross section $\sigma(\text{pp} \to \text{gg} \to W^{\pm}\pi_{\text{t}}^{\mp})$ versus $m_{\pi_{\text{t}}}$ for $\varepsilon = 0.03$ (solid), 0.06 (dashed), and 0.1 (dotted).

In Fig. 2, the total cross section $\sigma(\text{pp} \rightarrow \text{gg} \rightarrow W^{\pm}\pi_{\text{t}}^{\mp})$ as a function of $m_{\pi_{\text{t}}}$ for $m_{\text{ht}} = 150, 250 \text{ GeV}$ at the LHC with $L = 100 \text{ fb}^{-1}$ is given, in which the solid lines, the dashed lines, and the dotted lines denote, respectively, the cases of $\varepsilon = 0.03, 0.06$, and 0.1. From this diagram, we can see that (i) the total cross section decreases quickly as $m_{\pi_{\text{t}}}$ increase, changes the values from 77.5 fb to 12.3 fb with the range of $m_{\pi_{\text{t}}}$, 200 ~ 600 GeV for $\varepsilon = 0.06$ and $m_{\text{ht}} = 150 \text{ GeV}$, and from 70.2 fb to 12.3 fb for $\varepsilon = 0.06$ and $m_{\text{ht}} = 250 \text{ GeV}$, respectively; (ii) the cross section is sensitive to ε and m_{ht} when $m_{\pi_{\text{t}}}$ is small, but this sensitivity will disappear for a rather heavy top pion; and (iii) when $m_{\pi_t} = 225$ GeV, the cross section of $W^{\pm}\pi_t^{\mp}$ associated production via gg fusion roughly 60 fb, and is rather large.

Figure 3 gives the plots of the fully integrated cross section via gg fusion versus ε for $m_{\pi_{\rm t}} = 225$, 350, and 450 GeV. We can observe that (i) the cross section is not sensitive to ε , and only decreases by $13.8\% \sim 14.2\%$ in the range of $0.03 \leq \varepsilon \leq 0.1$ for $m_{\rm h_t} = 150$ GeV; and (ii) the case of $m_{\rm h_t} = 250$ GeV is almost the same as that of $m_{\rm h_t} = 150$ GeV.



We know that there are mainly two parton subprocesses that contribute to the hadronic cross section $pp \rightarrow W^{\pm}\pi_{t}^{\mp}$: the $b\bar{b}$ annihilation and the gg fusion. In order to look at the contributions from these two subprocess, we take $m_{ht} = 250$ and $\varepsilon = 0.03$, 0.06 and 0.1 as an example and plot their total cross sections in Fig. 4. We find from this figure (i) when $m_{\pi_{t}}$ takes a small value, the total cross section $\sigma(pp \rightarrow W^{\pm}\pi_{t}^{\mp})$ via $b\bar{b}$ annihilation can reach several hundred femtobarns; however, the case of gg fusion is only a few dozen femtobarns, and it is evident that the former is far larger than the latter; (ii) all the total cross sections from these two subprocess are only from one dozen to two dozens femtobarns for a large value of m_{π_t} . In fact, the total cross section of $W^{\pm}\pi_t^{\mp}$ associated production at the LHC should be the sum over these two parton subprocesses.

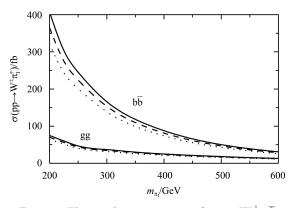


Fig. 4. The total cross section of $pp \rightarrow W^{\pm}\pi_t^{\mp}$ versus m_{π_t} with $m_{h_t} = 250$ GeV for $\varepsilon = 0.03$ (solid), 0.06 (dashed) and 0.1 (dotted).

As is known, at the LHC, the integrated luminosity is expected to reach L = 100 fb⁻¹ per year. This shows that a cross section of 1 fb could translate into about 60 detectable W[±]H[∓] events per year [3, 13]. Looking at Fig. 4, we thus conclude that if $m_{\pi_t} = 225$ GeV and $m_{h_t} = 250$ GeV, depending on ε , one should be able to collect an annual total between 1.77×10^4 and 2.18×10^4 events. So the W[±] π_t^{\mp} signal should be clearly visible at the LHC unless m_{π_t} is very large.

In conclusion, we have calculated the technicolor corrections to the cross section for $W^{\pm}\pi_t^{\mp}$ associated production via gg fusion at CERN's LHC in the topcolor assisted technicolor model. We find that the total cross section of pp \rightarrow gg $\rightarrow W^{\pm}\pi_t^{\mp}$ is several dozen femtobarns with reasonable values of the parameters, and the total cross section of pp $\rightarrow W^{\pm}\pi_t^{\mp}$ can reach a few hundred femtobarns when we consider the sum of the contributions of these two parton subprocesses gg $\rightarrow W^{\pm}\pi_t^{\mp}$ and $b\bar{b} \rightarrow W^{\pm}\pi_t^{\mp}$. Thus, it is so large that the signal of the charged top pion should be clearly visible at the LHC.

References

- Quigg C. Contemp. Phys, 2007, 48: 1; Matsumoto S, Nojiri M M, Nomurav D. Phys. Rev. D, 2007, 75: 055006
- 2 Jakobs K. Eur. Phys. J. C, 2009, **59**: 463; de Florian D, Grazzini M. Phys. Lett. B, 2009, **674**: 291
- Dicus D A, Hewett J L, Kao C, et al. Phys. Rev. D, 1989,
 40: 787; Barrientos Bendezu A A, Kniehl B A, 1999,
 59: 015009; 2000, 61: 097701; Eriksson D, Hesselbach S, Rathsman J. Eur. Phys. J. C, 2008, 53: 267
- 4 YANG Y S, LI C S, JIN L G et al. Phys. Rev. D, 2000, 62: 095012; Hollik W, ZHU S H, 2002, 65: 075015; Asakawa E, Brein O, Kanemura S. 2005, 72: 055017; ZHAO J, LI C S, LI Q. 2005, 72: 114008; GAO J, LI C S, LI Z, 2008, 77: 014032
- 5 Brein O, Hollik W, Kanemura S. Phys. Rev. D, 2001, 63: 095001
- Weinberg S. Phys. Rev. D, 1976, 13: 974; Dimopoulos S, Susskind L. Nucl. Phys. B, 1979, 155: 237; Eichten E, Lane K. Phys. Lett. B, 1980, 90: 125; Farhi E, Susskind L. Phys. Rept., 1981, 74: 277; Ellis J R, Gaillard M K, Nanopoulos D V et al. Nucl. Phys. B, 1981, 182: 529
- 7 Hill C T. Phys. Lett. B, 1995, 345: 483; Lane K, Eichten E. 1995, 352: 382-387; Lane K. Phys. Rev. D, 1996, 54: 2204; HE Hong-Jian, YUAN C P. Phys. Rev. Lett, 1999, 83: 28; Hill C T, Simmons E H. Phys. Rept., 2003, 381: 235
- 8 Carena M, HAN T, HUANG G Y et al. JHEP, 2008, **0804**: 092
- 9 WANG Xue-Lei, YANG Yue-Ling, LI Bing-Zhong. Phys. Rev. D, 2002, 66: 075009; YUE Chong-Xing, ZONG

Hong-Jie, WANG Shun-Zhi. Phys. Lett. B, 2003, 575: 25;
WANG Xue-Lei, WANG Xiao-Xue. Phys. Rev. D, 2005,
72: 095012; YUE Chong-Xing, ZONG Zheng-Jun, XU Li-Li et al. 2006, 73: 015006; CAO Jun-Jie, XIONG Zhao-Hua, YANG Jin-Min. 2007, 76: 014004; YUE Chong-Xing,
WANG Li-Na. J. Phys. G, 2007, 34: 139–150; HUANG Jin-Shu, LU Gong-Ru. 2008, 78: 035007; HUANG Jin-Shu, LU Gong-Ru, WANG Xue-Lei. Phys. Rev. D, 2009,
80: 015019; MA Wei, YUE Chong-Xing, WANG Yong-Zhi. 2009, 79: 095010; HUANG Jin-Shu, LU Gong-Ru, XU Wei et al. Chin. Phys. C (HEP & NP), 2010, 34: 1057

- HUANG Jin-Shu, PAN Qun-Na. Commun. Theor. Phys., 2004, 42: 573; HUANG Jin-Shu, PAN Qun-Na, SONG Tai-Ping et al. Phys. Rev. D, 2010, 82, 015001
- Kaul R K. Rev. Mod. Phys., 1983, 55: 449; Eichten E, Hinchliffe I, Lane K et al. 1984, 56: 579; Miransky V A, Tanabashi M, Yamawaki K. 1989, Phys. Lett. B, 221: 177; Bardeen W A, Hill C T, Lindner M. Phys. Rev. D, 1990, 41: 1647; Hill C T, Kennedy D, Onogi T et al. 1993, 47: 2940; Labicz V. Nucl. Phys. B, 1993, 404: 559; Burdman G. Phys. Rev. Lett., 1999, 83: 2888
- Passarino G, Veltman M. Nucl. Phys. B, 1979, 160: 151;
 Axelrod A. 1982, 209: 349; Clements M, Footman C, A. Kronfeld et al. Phys. Rev. D, 1983, 27: 570
- Nakamura K et al. (Particle Data Group). J. Phys. G, 2010, 37: 075021
- Hahn T, Perez-Victoria M. Comput. Phys. Commun., 1995, 118: 153; Hahn T. Acta. Phys. Polon. B, 1999, 30: 3469; Nucl. Phys. Proc. Suppl., 2000, 89: 231
- Pumplin J, Belyaev A, Huston J et al. JHEP, 2006, 0602: 032